



IG_PLUS_WRP001_E01A

TEKON ELECTRONICS | AVEIRO, PORTUGAL P.: +351 234 303 320 M.: +351 933 033 250 E.: sales@tekonelectronics.com

rekun

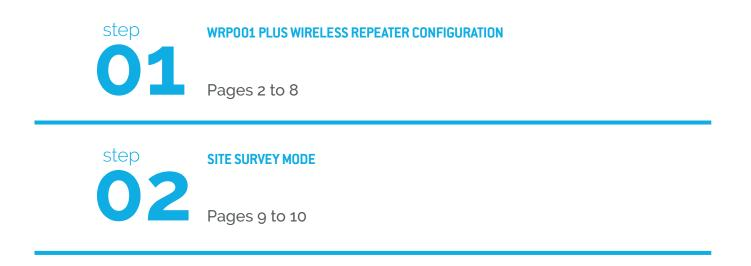
Plus

C

TEKONELECTRONICS.COM

PLUS WRPOO1 WIRELESS REPEATER INSTALLATION GUIDE

Table of contents







01 CONNECT AND CONFIGURE THE PLUS WIRELESS REPEATER

01	Loosen the 4 screws of the case and oppen it.



02 Connect a micro USB cable to the computer and then to *WRP001 PLUS Wireless Repeater*.



03

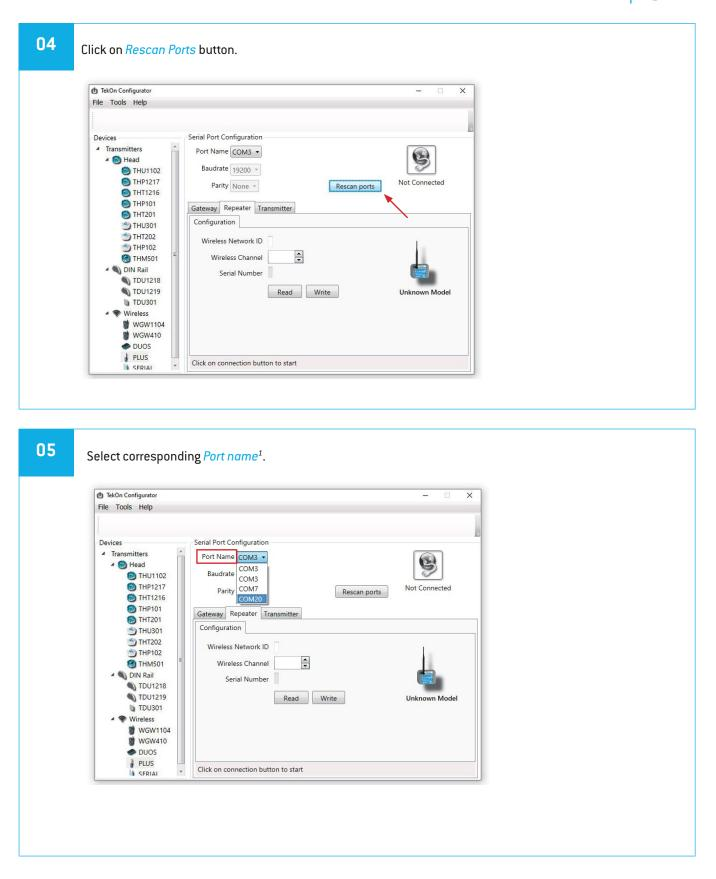
Open a new window of *Tekon Configurator Software* and select *PLUS >> Repeater* menu.

1 TekOn Configurator		- 0
File Tools Help		
Devices	Serial Port Configuration	
 Transmitters Head THU1102 THP1217 THT1216 THP101 	Port Name COM3 Baudrate 19200 Parity None Gateway Repeater Fransmitter	Not Connected
THT201 THU301 THT202 THP102 THM501 DIN Rail DIN Rail TDU1218 TDU1219	Configuration Wireless Network ID Wireless Channel Serial Number Read Write	Unknown Model
TDU301 Wireless WGW1104 WGW410 DU0S PLUS 1 SEPIAL	Click on connection button to start	



step

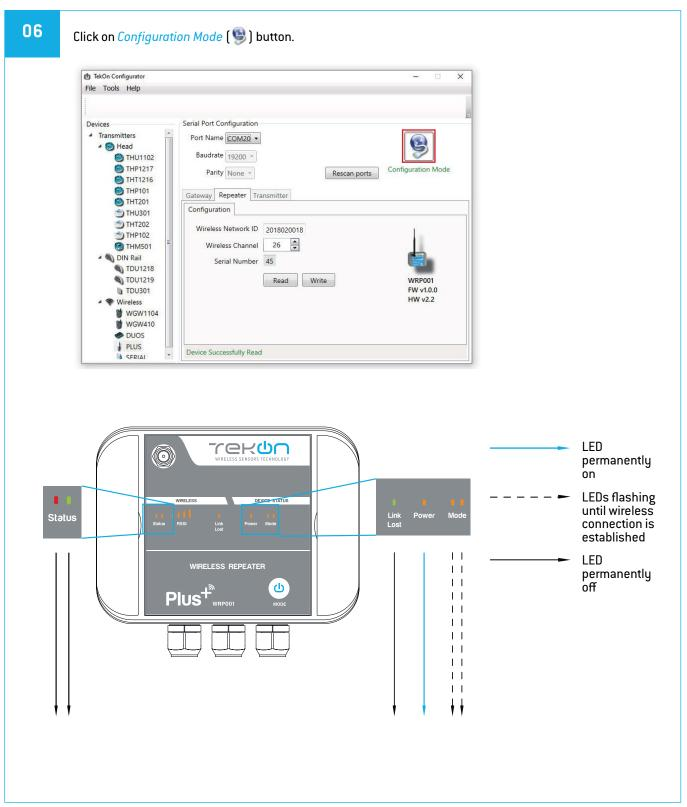
CONNECT AND CONFIGURE THE PLUS WIRELESS REPEATER



¹ You can check device's serial port name in "Device Manager" on Microsoft® Windows® operating system.









step

CONNECT AND CONFIGURE THE PLUS WIRELESS REPEATER

ck on <i>Write</i> butto	n to update <i>Transmitter</i> settings.
b TekOn Configurator	x
File Tools Help	
Devices Transmitters Head THU1102 THU1102 TH1217 TH1216 TH201 TH201 TH202 TH202 TH202 THP102 TH202 THP102 TH202 TH202 TH202 TH202 TH202 TH202 TH201 WINA Wireless WGW1104 WGW104 DUOS PLUS	Serial Port Configuration Port Name COM20 • Baudrate 19200 • Parity None • Configuration Mode Configuration Mode Configuration Mode Configuration Mode Vireless Network ID 2018020018 Wireless Channel 26 • Serial Number 45 Read Write Click to write device settings WRP001 FW v1.0.0 HW v2.2

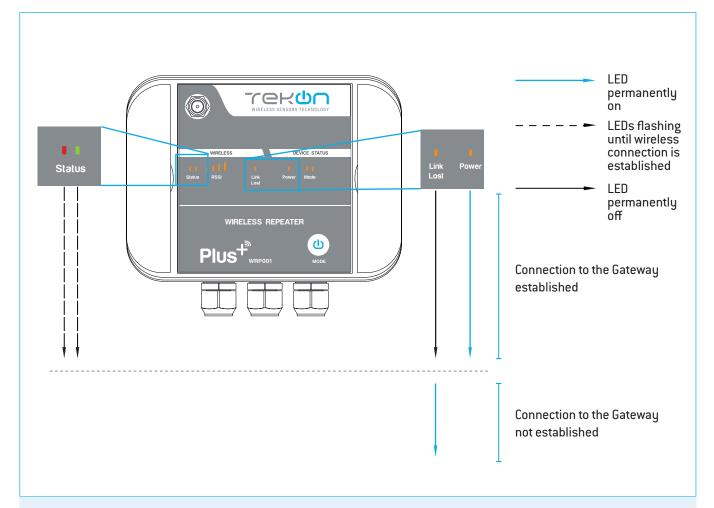
80

Click on *Configuration Mode* (🥞) button to exit setup and resume normal operating mode.

File Tools Help			
Devices Transmitters Head THU1102 TH1217 TH1217 TH1201 TH1201 TH1201 TH1202 TU1228 TU1228 TU120301 WGW1104 WGW4104 WGW4104 WGW410 FUUS	Serial Port Configuration Port Name COM20 • Baudrate 19200 • Parity None • Rescan ports Gateway Repeater Transmitter Configuration Wireless Network ID 2018020018 Wireless Channel 26 ÷ Serial Number 45 Read Write Click on connection button to start	Not Connected	



O1 CONNECT AND CONFIGURE THE PLUS WIRELESS REPEATER



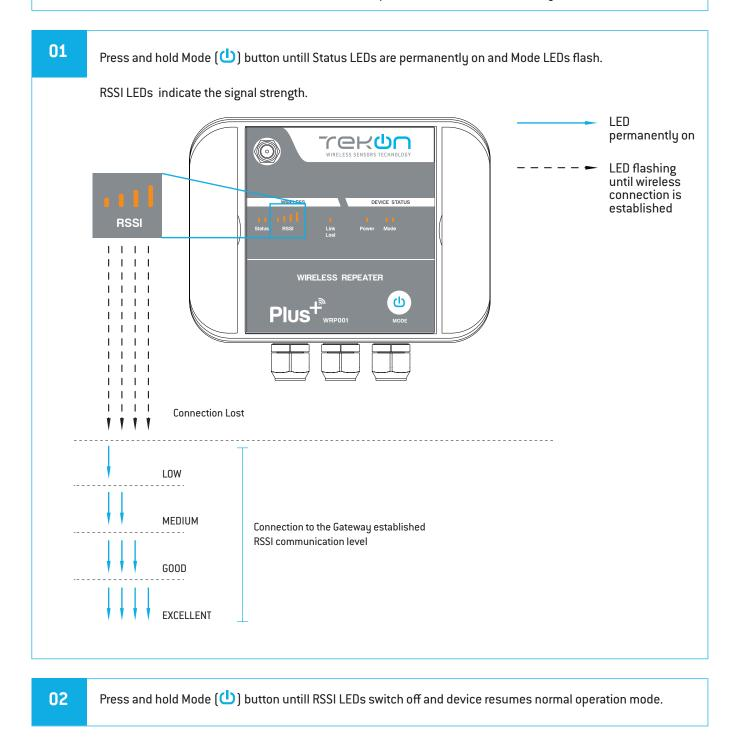




02 SITE SURVEY MODE

Site survey mode is a tool that allows a quick wireless signal strength evaluation at the site of installation. It doesn't require additional equipment or software.

This feature is available in all the transmitters and repeater from PLUS Product Family.



TEKON ELECTRONICS

a brand of Bresimar Automação S.A.

Avenida Europa, 460 Quinta do Simão 3800-230 Aveiro PORTUGAL

Sales

P.: +351 234 303 320 M.: +351 933 033 250 E.: sales@tekonelectronics.com

Technical Support E.: support@tekonelectronics.com