

THERMOCOUPLE TEMPERATURE TRANSMITTER THT201

The Tekon Electronics In Head Temperature Transmitters are specifically designed to meet the most rigorous requirements of operation in the industrial process environments. Due to their reduced dimensions they can be installed in the the DIN Form B sensor conncetion head in place of traditional terminal blocks.

The operating parameters like the sensor type, connection method, measuring range, output signal range or fault value can be configured using the THT201 user friendly free software Tekon Configurator.

Dimensions 45ø x 23 mm Weight Approx. 50g Material Nylon 66 Protection Index IP40

KEY FEATURES

THERMOCOUPLE SENSOR INPUT E, J, K, N, R, S, T

WIDE MEASUREMENT RANGE

4 TO 20 MA ANALOG OUTPUT

2 STATUS LEDS

HIGH MEASUREMENT ACCURACY

IN LINE LOOP CURRENT MEASURE PADS

NAMUR NE 43 FAULT DETECTION

CONFIGURABLE OVER PC TEKON CONFIGURATOR SOFTWARE

DS_INHD_THT201_E01E

TEKONELECTRONICS.COM



TECHNICAL SPECIFICATIONS

| INPUT THERMOCOUPLES (TC) | |
|----------------------------------|---|
| Measured variable | Temperature |
| Sensortype | Thermocouples: E, J, K, N, R, S, T |
| Units | ٦° |
| Connection | Thermocouple (TC) |
| Sensor current diagnostic | <0,05 mA (50 uA) |
| Response time | <500 ms |
| Open-circuit monitoring | Always active (cannot be disabled) |
| Short-circuit monitoring | Not available |
| Cold junction compensation (CJC) | Integrated resistance thermometer |
| Measuring range | Configurable (see "Digital measurement accuracy" table) |
| Minimum measured span | 50°C |
| Characteristic curve | Temperature-linear |

| OUTPUT | |
|---|---|
| Output signal | 4 to 20 mA |
| Power supply (Uaux) | 9 to 30V DC |
| Max. load | (Uaux - 9) / 0.022 A |
| Overrange | 3 to 22 mA |
| Error signal (e.g. following sensor fault) (conforming to NE43) | Software configurable ≤ 3,6mA or ≥ 21mA |
| Sample cycle | <1s |
| Protection | Against reversed polarity; Surge protection |

| OPERATING ENVIRONMENT | |
|---------------------------|----------------------------|
| Ambient temperature range | -20 to 80°C |
| Storage temperature range | -20 to 80°C |
| Relative humidity | ≤95%, without condensation |

| CASING | |
|-----------------|----------------------------|
| Material | Nylon 66 |
| Weight | Approx. 50g |
| Dimensions | See "Dimensional drawings" |
| Cross section | 2,5 mm ² |
| Protection type | IP40 |

| CERTIFICATIONS AND APPROVALS | |
|------------------------------|---|
| EN 61326 | Electrical equipment for measurement, control and laboratory use. EMC requirements. |
| IEC 61000-4-2 | Electrostatic discharge immunity test |
| IEC 61000-4-3 | Radiated, radio-frequency, electromagnetic field immunity test |
| IEC 61000-4-4 | Electrical fast transient/burst/immunity test |
| IEC061000-4-5 | Surge immunity test |

THERMOCOUPLE TEMPERATURE TRANSMITTER THT201



| FACTORY DEFAULT SETTINGS | |
|--|--|
| Sensor | TEK |
| Measuring range | -200 to 1000°C |
| Fault current | NAMUR NE 43 |
| Sensor offset | 0°C |
| Sampling | 0,5s |
| | |
| MEASURING ACCURACY | |
| MEASUREMENT ACCURACY | |
| Reference conditions | |
| Auxiliary power | 24V DC ± 1% |
| Ambient temperature | 23°C |
| Warm up time | > 5min |
| Sensor type | TC K |
| Input span | [-200; 1000]°C |
| Accuracy (according to IEC 61298-2) | |
| Inaccuracy | -0,072%;0,038% |
| Max. error | -0,066% |
| Hysteresis | -0,018% |
| Non-repeatability | 0,014% |
| Error in the analog output (digital/analog converter) | < 0,08% of span |
| Digital measuring errors | see "Digital measurement accuracu" table |

| Digital measuring errors | see "Digital measurement accuracy" table |
|-------------------------------------|--|
| Error due to internal cold junction | ± <0,5°C |
| Influence of ambient temperature | <0,3 uV/°C |
| EMC - immunity influence | < +/- 1,6% of span |

DIGITAL MEASUREMENT ACCURACY

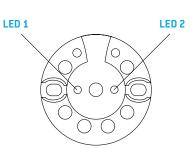
| THERMOCOUPLES (TC) | | |
|--------------------|--------------|---------------------|
| SENSOR | RANGE °C | DIGITAL ACCURACY °C |
| Е | -200 to 1000 | 1 |
| J | -210 to 1200 | 1 |
| К | -230 to 1370 | 1 |
| Ν | -200 to 1300 | 1 |
| R | -50 to 1760 | 2 |
| S | -50 to 1760 | 2 |
| Т | -200 to 400 | 1 |

The digital accuracy is the accuracy after the analog/digital conversion including linearization and calculation of the measured value.

An addicional error is generated in the output current 4 to 20mA as a result of the digital/analog conversation of 0.025% of the set span (digital-analog error).

The total error under reference conditions at the analog output is the sum from the digital error and the digital-analog error (poss. with the addition of cold junction errors in the case of thermocouple measurements).

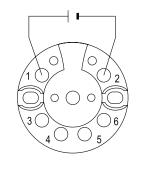




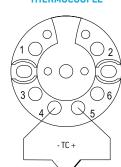
| LED 1 (RED) | LED 2 (BLUE) | |
|-------------|--------------|--------------------|
| OFF | ON | NORMAL MODE |
| FLASH | ON | SENSOR ERROR |
| OFF | BLINK | CONFIGURATION MODE |

STATUS LEDS

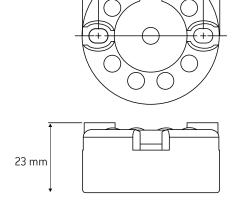
ELECTRICAL CONNECTIONS



POWER SUPPLY



THERMOCOUPLE



Ο

ø 45 mm 34,5 mm

Ó



TECHNICAL DRAWINGS AND INFORMATION

DIMENSIONAL DRAWINGS & INSTALLATION DIAGRAM

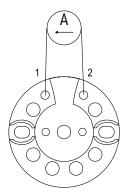




TEST POINTS

The test points may be used to measure the transmitter current comsuption.

Please connect the test probes of multimeter with the DC current measurement option to the test points according to the following image.



RELATED PRODUCTS



SARC 2 - USB CONFIGURATOR REF.: PA132720310

Connection between a PC USB port and THT201 temperature head transmitter; USB powered for easy off-process configuration.

| REVISION HISTORY | |
|------------------|---|
| VERSION | |
| E01B | In "Measurement Accuracy" table, "Sensor type", "Input span" and "Influence of ambiente tempera- ture" information was added. "Factory Settings" renamed to "Factory Default Settings". |

TEKON ELECTRONICS a brand of Bresimar Automação S.A.

Quinta do Simão 3800-230 Aveiro PORTUGAL

P.: +351 234 303 320 M.: +351 933 033 250 E.: sales@tekonelectronics.com

Cofinanciado por:



UNIÃO EUROPEIA Fundo Europeu de Desenvolvimento Regional