

# WIRELESS TRANSMITTER DUOS TEMP WITH BUILT-IN SENSOR

Tekon Wireless Transmitter DUOS Temp is the perfect wireless solution for monitoring applications, automation and centralization of temperature measurements throughout the production substances, distribution and storage of refrigerated foods, frozen and deep-frozen, HVAC and other industry processes.

Equipped with a smart dual probe transmitter, it allows the user to monitor not only the air temperature but also the product temperature, thanks to the second enclosed probe.

	Product References	
	Black	White
868MHz	PA160411710	PA160411720
915MHz	PA160411730	PA160411740

## **KEY FEATURES**

-40 °C TO 60°C TEMPERATURE SENSOR MEASUREMENT RANGE

LONG COMMUNICATION RANGE

**DUAL TEMPERATURE PROBE** INTERNAL AND BUILT-IN PROBE

WIRELESS LINK STRENGTH (RSSI) AUTO DISCOVERY OF THE BEST WIRELESS LINK

LOW POWER AND LONG BATTERY LIFE MEASUREMENT AND TRANSMISSION OF BATTERY VOLTAGE

WATER RESISTANT IP67 PROTECTION

DS\_DUOS\_TEMP\_BUILT-IN\_E01A

loT

readu

## **TEKONELECTRONICS.COM**



TECHNICAL SPECIFICATIONS			
RADIO SPECIFICATIONS	868MHZ 915MHZ		
Range <sup>1</sup>	Up to 4 Km LoS		
Minimum communication distance	3 m @ 27 dBm (500mW)		
Radio transmit power <sup>2</sup>	0 to 27 dBm	8 to 27 dBm	
Radio receiver sensitivity <sup>2</sup>	-97 to -110 dBm		
Frequency band <sup>2</sup>	868 to 869 MHz	902 to 928 MHz <sup>5</sup>	
Radio channels	16	50 <sup>6</sup>	
Radio transmission rate <sup>2</sup>	1,2 to 76,8 kbit/s		
Modulation	GFSK		
Encryption method	AES 128 (Advanced Encryption Standard)		

WIRELESS NETWORK	
Maximum devices	55
Maximum hops	13
Communication period	1 to 43200 seconds (configurable)

TEMPERATURE MEASUREMENT	
Range	-40 to 60°C
Resolution	0,1 °C
Accuracy	Typical: ± 0,25 °C / Maximum: ± 0,5 °C
Sensor type	I2C digital sensor
Response time	1 second

External power supply with 12 VDC $\pm$ 5%		
Peak current draw of 250 mA <sup>2</sup>		
Supply voltage measurement accuracy $\pm$ 1 V DC		
Sleep mode current consumption < 8 $\mu$ A		

POWER SUPPLY (HARDWARE VERSION >= 3.5)		
3x1,5 V AA Lithium/Alkaline/Rechargeable(Ni-MH) batteries <sup>3</sup>		
3 years of estimated battery life <sup>4</sup>		
External power supply with 5 VDC $\pm$ 5%		
Peak current < 100 mA <sup>2</sup>		
Supply voltage measurement accuracy $\pm$ 100 mV		
Sleep mode current consumption < 30 $\mu$ A		

OPERATING ENVIRONMENT	868MHZ	915MHZ
Temperature range	-40 °C to 60° C	
Humidity	95% maximum relative humidity (non-condensing)	

#### INTERFACE

2 blue LED (LED 1 and LED 2) for wireless network address identification and general operation status



1 green LED (LED 3) and 1 red LED (LED 4) for wireless network operation status

1 magnetic reed switch for system reboot

 $1\,\text{M8}$  female socket with 5 poles for device configuration through host computer

CASING		
Dimensions	162 x 88.5 x 25 mm	
Weight	100 g	
Material	ABS UL94HB	
Protection index	IP67	

FACTORY DEFAULT SETTINGS	868MHZ	915MHZ	
Frequency (MHz)	869,525	915,000	
Radio transmit power	27 dBm		
Radio transmission rate	76,8 kbit/s		
Wireless channel	13	13 26	
Transmitter ID	1		
Communication period	10 seconds		
Configuration time window at startup	10 seconds		
Wireless network ID	16777217		

CERTIFICATIONS AND APPROVALS	
EN 300 220 -2 V3.1.1	
EN 301 489-1 V2.2.0	
EN 301 489-3 V2.1.1	

<sup>1</sup> Range depends on the RF propagation environment and Line of Sight (LoS). Always verify your wireless network's range by performing a Site Survey.

<sup>2</sup> Dependent on radio channel selection.
<sup>3</sup> Batteries not included.

<sup>4</sup> Considering a communication period of 10 minutes, and maximum transmit power (27dBm) at 25 °C

<sup>5</sup> In some countries, the frequency band admitted is not so extended as the default range.

<sup>6</sup> The radio frequencies admitted in Australia are available from channel 26 to channel 50.

## CALIBRATION SETTINGS

Linear Calibration (y=mx+b)*	m	b
External temperature	1 (default)	0 (default)
Internal temperature	1 (default)	0 (default)

\* Software configurable values

#### BATTERIES

### **RECOMMENDED BATTERIES (HARDWARE VERSION < 3.5)**

BRAND	SAFT	EVE
Model	LS14500	ER14505
Classification	Lithium-thionyl	Lithium-thionyl
Chemical System	Li-SOCI <sub>2</sub>	Li-SOCI <sub>2</sub>
Nominal Voltage	3,6 V	3,6 V
Туре	AA	AA
Operating Temperature	-60°C to 85°C	-55°C to 85°C

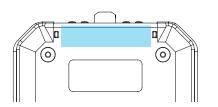


#### RECOMMENDED BATTERIES (HARDWARE VERSION >= 3.5) BRAND PANASONIC DURACELL Ultimate Lithium L91 MN1500 Model Alkaline Power DX1500H **TME Part Number** BAT-FR6/EGL-B4 BAT-LR06/P-B4 BAT-LR6/DR-B12 ACCU-R6/2500/DR Classification Lithium Alkaline Alkaline Rechargeable **Chemical System** Ni-MH Li/FeS2 Zn/Mn0, Zn/Mn0, Nominal Voltage 1,5 V 1,5 V 1,5 V 1,2 V AA AA AA AA Туре -40°C to 60°C -20°C to 54°C **Operating Temperature** -20°C to 54°C -10°C to 50°C

VOLTAGE THRESHOLD (VDC)	INTERNAL TEMP. ≥ -10°	INTERNAL TEMP. < -10°
Critical battery	3 V	2,5 V

RSSI LEVELS	
SIGNAL (DBM)	QUALITY
0 to -50	Excellent
-51 to -60	Good
-61 to -70	Acceptable
-71 to -100	Poor

### MAGNETIC SWITCH



The DUOS Wireless Transmitters have a magnetic switch that allows to reset the devices.

#### **Operation Mode:**

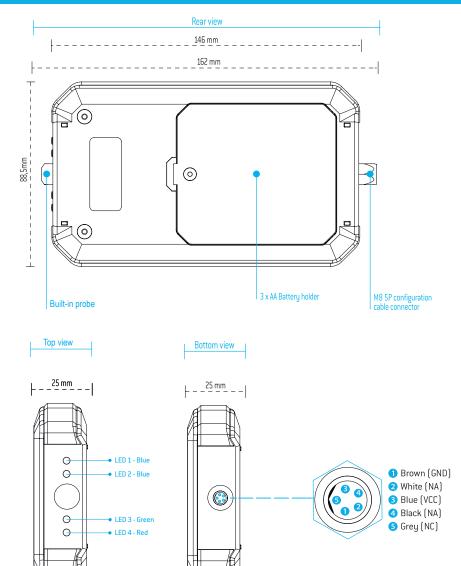
Slide a magnet in the area marked in the image. All LED's will be active and the transmitter will be restarted.



## **TECHNICAL DRAWINGS**

#### DIMENSIONAL DRAWINGS AND INTERFACE DESIGN

POWER SUPPLY AND COMMUNICATIONS CONNECTOR



#### ACCESSORIES



**DUOS TRANSMITTER SARC** *REF.: PA160410005* 



DUOS POWER SUPPLY 230VAC/ 5V DC *REF.: PA160413610* 230V/50Hz Power supply cable to be used with DUOS wireless transmitters with the new hardware version.



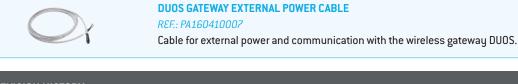
DUOS POWER SUPPLY 230VAC/ 12V DC

## *REF.: PA160410006*

230V/50Hz Power supply cable to be used with the wireless gateway and repeater DUOS.

Cable used to configure DUOS Transmitter using Tekon Configuration software.





## **REVISION HISTORY**

## VERSION

E01B

© BRESIMAR AUTOMAÇÃO, S.A. All rights reserved.

The contents of this document (texts, images, brands, corporate image, trade name, designs, methodological and product descriptions, among others), as well as its structure and design, are owned by Bresimar Automação, SA (herein in referred to as Bresimar) or, it has legitimacy for its use, being strictly prohibited the modification, exploitation, reproduction, communication to third parties or distribution of all or part of the contents of this document, without the prior express written consent of Bresimar .

Bresimar will not be liable for any claim, loss or damages resulting from or arising from a cause over which Bresimar has no control, whether by acts or omissions, breach of contract or non-compliance with applicable laws by the Supplier, as well as incidents caused by the client's systems.

## **TEKON ELECTRONICS**

a brand of Bresimar Automação S.A.

Avenida Europa, 460 Quinta do Simão 3800-230 Aveiro PORTUGAL

P.: +351 234 303 320 M.: +351 933 033 250 E.: sales@tekonelectronics.com

Cofinanciado por:



UNIÃO EUROPEIA Fundo Europeu de Desenvolvimento Regional